

Shine as Lights in the World Philippians 2.15

# Welcome to KS1





Miss Sleight Mrs Wheatley Mrs Maunoury Mrs Billows Mrs White



Miss Todd Miss Sandy Ms Fox Mrs Banks Miss Goves



# KS1 Lessons and Routines

- Begin each morning with a maths activity before doing the register. Teachers also spend time reading with the children.
- Morning lessons: Phonics, Spelling, English, Maths, Whole Class Reading
- Afternoon lessons: Science, Topic (Geography/ History), RSHE, Art/DT, Music, RE, PE, Forest School.
- On Fridays, we have a special whole school celebration assembly, where each class has a star, achiever and learning hero.

### Our topic questions for this year will be:

- Is the weather forecast always right? What is the oldest building in the Wychwoods? What is it like to live in Costa Rica? Can one person change the world? Do we still need maps? Who lived in castles?
- Special events will happen throughout the year. This term, we will be having an International Week as a school. KS1 will be learning about five different countries from around the world.



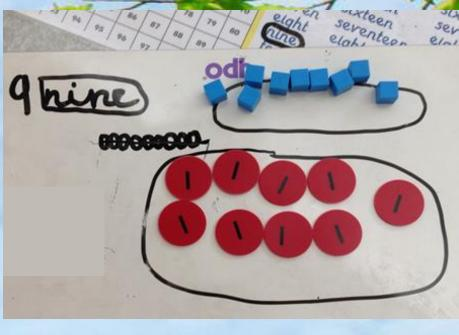


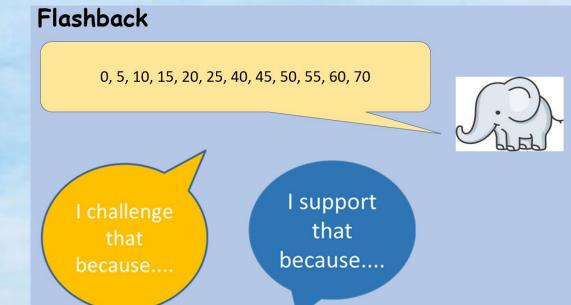


# Lessons and learning behaviours

- Talk partners
- Use of whiteboards
- 'Marvellous' mistakes
- Talk for Writing
- Feedback Ferrets








- Daily 30-minute sessions
- Read Write Inc. programme
- Assessed and grouped regularly
- Practising known sounds, learning new sounds, reading sounds within words, writing sounds with words, reading and discussing books

**Phonics** 

- Children are heard reading in this session.
- Books are sent home on a Friday.



# Spelling - Year 1 and 2

- All children will take part in practicing spellings, focusing on Common Exception Words ('CEWs') which are also called 'Red Words'.
- The children are familiar with 'Red Words' from Phonics and English lessons and we use the expression 'You can't Fred a Red'. Examples include the, no, friend, people.
- Children will be sent home spelling lists on a Wednesday (as appropriate) to continue practicing at home. Little and often is recommended and you can find a list of suggested spelling activities on Seesaw.
- Words are continually revisited in class and are tested regularly. We discuss how regular, repeated practice can make us successful with spelling.


#### Year 1 and 2 Common Exception Words

	Year 1	l.		Year 2			
the	they	one		door	gold	plant	clothes
α	be	once		floor	hold	path	busy
do	he	ask		poor	told	bath	people
to	me	friend		because	every	hour	water
today	she	school		find	great	move	again
of	we	put		kind	break	prove	half
said	no	push		mind	steak	improve	money
says	go	pull		behind	pretty	sure	Mr
are	SO	full		child	beautiful	sugar	Mrs
were	by	house		children	after	eye	parents
was	my	our		wild	fast	could	Christmas
is	here			climb	last	should	everybody
his	there			most	past	would	even
has	where			only	father	who	
I	love			both	class	whole	
you	come			old	grass	any	
your	some		ewinkt	cold	pass	many	

# Spelling - Year 2 only

- Year 2 will also be learning spelling patterns/rules, for example adding suffixes -ed, -ing. This consists of 15 minute daily taught lessons using the Read Write Inc. Spelling programme.
- The rule will be sent home on Seesaw on a Wednesday, with some example words, and the following week children have a 'speed spell' of 6 words to see if they have understood.
- Year 2s will be given a spelling logbook to record the different spelling rules and words. We will encourage them to focus on recording those they find challenging (including words incorrect on the speed spell). This comes to and from home/school in their book bag each day.
- This is consistent with KS2 spelling lessons. Mrs Gent will be running a Spelling Workshop on Spelling on Wednesday 4<sup>th</sup> October at 8.45am (approx. 30 minutes) if you would like more information about how we teach spelling and how to help at home.





## Reading at school

 During the school day, there are many opportunities where adults listen to the children read. They will also read their banded book 1:1 with an adult at least fortnightly and this will be recorded on Seesaw. Further information about how we read at school has been sent home today.

# Reading at home

- Children will bring home one banded reading books. We support children to become independent changing their books. We would like you to listen to your child reading this book for 10-15 minutes every day.
- Reading daily is encouraged in KS1 to foster a love of reading and books. Any reading or sharing of books that you do with your child will enhance their learning.



### Library

There is a weekly library session where children can choose a book. We will be giving the school library books out in plastic wallets to help children keep them safe and help with the loaning process.

### KS1 Reading Trolley

There is a KS1 reading trolley, which will be out in the morning. This is for you to use with your child so that you can have more books to choose and share in addition to the banded books. You don't need to check which books you borrow with your teacher - please be respectful and borrow a maximum of 2 books and return them before you borrow more.



# PE and Forest School

<u>Willow</u> Monday - PE indoor fortnightly Wednesday - Forest School Friday - PE outdoors weekly

<u>Silver Birch</u> Monday - PE indoor fortnightly Wednesday - PE outdoor weekly Thursday - Forest School

#### <u>Sycamore</u> Monday - Forest School Tuesday - indoor PE fortnightly Wednesday - PE outdoor weekly



The school uniform consists of white polo shirts, school sweatshirt (green), grey or black trousers, shorts, pinafore or skirt or green gingham dresses in the summer and black shoes or trainers.

For PE children require a white t-shirt (plain or with school logo) and navy shorts or navy skorts and trainers. For outdoor P.E. please add Wychwood school hoodie or plain green hoodie and navy track suit bottoms.

Label everything please!

#### Outer Waterproof Layer

- Waterproof jacket
- Waterproof trousers

#### Head

Woolly hat

#### Top:

- Base layer vest
- Second layer long sleeve plain t shirt or thin jumper. Darker colours or one plain colour is preferable (no stripey, patterned or sequin tops and no logos or characters).
- Third later Fleece or woolly jumper. Please ensure this is plain and has no logos. Our school hoodies are available to <u>buy</u> or plain green woolly jumpers/fleeces are also fine.

#### Bottom:

- Plain tracksuit trousers/leggings (Darker colours or one plain colour are preferable, no jeans, no patterned leggings)
- 1 pair of normal socks and 1 pair of thick socks for colder weather.
- · Named welly boots. These can stay at school.

### Homework

- Daily reading.
- Fluency practice numbots
- Spellings.

## Assessment

Children are assessed throughout the year in Reading, Writing and Maths.

Summer term:
Year 1 - Phonics Screening check
SATS for Year 2.



# Hometime

- If your child is going home with someone else we do need verbal or written permission, you can do this at drop off on the door or contact the office.
- You can give a letter detailing designated people that can pick up at any time or on a regular day.
- Please label everything! We encourage the children to be increasingly independent in collecting their belongings, but having name labels helps us to help them!



- Other information: Class teddy diaries
- Volunteering
- Snacks
- Birthday books



#### **Communication**

- First aid: any accidents at school are recorded and a member of staff will mention at pick up. For bumped heads, there is a phone call home and children will wear a wrist band which communicates this to all adults at home and school. Any medicines, allergies and intolerances need to be recorded through the school office.
- General messages: Speak to member of staff on the playground in the morning or teachers on the door at the end of the day.
- Urgent messages: Please telephone or email the school office parents@wychwood-pri.oxon.sch.uk
- Weekly school newsletters will highlight any information you need to know and include links to parent's evening appointments which require electronic signing up.